Using pH-LC[™] to Control Selectivity of Acidic and Basic Compounds on Gemini[®]-NX

Lawrence Loo, Phil Koerner, Terrell Mathews, and Jason Lam Phenomenex Inc., Torrance, CA, USA

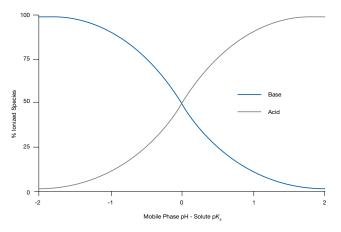
Introduction

The use of mobile phase pH to control analyte ionization states (pH-LC[™]) in reversed phase HPLC separations is a highly effective way to change selectivity. The ionized species of an analyte is shown to have higher polarity (less hydrophobicity) than the neutral species, which results in a loss of expected retention for that analyte. This can be attributed to less interaction with the hydrophobic stationary phase and greater affinity with the aqueous portion of the mobile phase. Ionized species also have ionic interactions with exposed and activated silanols, which impact peak shape and reproducibility.

Acidifying the mobile phase to neutralize silanol groups is a common approach to reduce secondary interactions. However, this does not resolve the issue of ionized analytes having less hydrophobic interaction with the stationary phase, especially basic compounds with a high pK_a . In addition, surface silanol groups may not share the same pK_a and therefore are not all neutralized at the same pH.

The relationship between mobile phase pH and analyte ionization states can be shown in Figure 1.

Figure 1. Relationship between mobile phase pH and solute ionization states



In this figure, the mobile phase pH in which there is partial dissociation (mixture of ionized and neutral species) of acids and bases, occurs within two pH units above and below the analyte pK_a . In order to have predominantly single ionization states in solution, the mobile phase pH must be at least two units above the analyte pK_a .

We investigated the effectiveness of using pH-LCTM techniques in the separation of a mixture of acidic (naproxen), basic (amitriptyline), and neutral (toluene) compounds using a Gemini[®]-NX 5 µm C18, 150 x 4.6 mm, which was designed to be very tolerant of changes in mobile phase pH without column degradation. The structures and pK_a are shown in Table 1.

Experimental Conditions

System

Agilent HP1100 HPLC system equipped with quaternary pump (G1311A), degasser (G1322A), autosampler (G1313A) and DAD detector (G1315B). A heating/cooling, 6-column selector (POWERSelector[™]) by Analytical Sales and Services, Inc was used. Data analysis using ChemStation Software (Rev A.10.02).

Materials

Formic acid, 98 % ACS Grade, by EMD (FX0440-11) Ammonium acetate, HPLC grade, by Fluka (17836) Potassium phosphate, monobasic, ACS grade, by Fluka (P285-3) Ammonium bicarbonate, >99 %, by Fluka (09832) Amitriptyline hydrochloride, >98 %, by Sigma (A8404) Naproxen, 98 %, by Aldrich (284785) Toluene, 99.5 %, by Sigma (179418)

HPLC

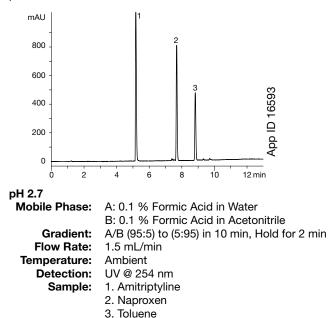
Technique

TN-1042

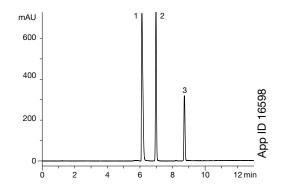
Application Note:

Results and Discussion

This work demonstrated the different effects of mobile phase pH using various buffers on a mixture of an acid, base, and neutral probes.



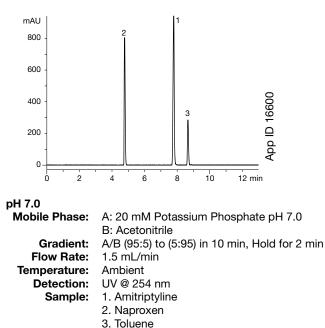
At mobile phase pH 2.7, the base amitriptyline (pK_a 9.4) is ionized and exhibits retention at 5.2 minutes. The acid naproxen (pK_a 4.5) is neutral and exhibits retention at 7.7 minutes. The neutral probe, toluene, will show relatively unchanged retention (8.7 min) throughout the pH range.



pH 4.8

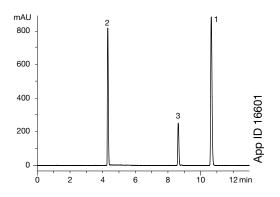
Mobile Phase:	A: 10 mM Ammonium Acetate pH 4.8 B: Acetonitrile
• " •	
	A/B (95:5) to (5:95) in 10 min, Hold for 2 min
Flow Rate:	1.5 mL/min
Temperature:	Ambient
Detection:	UV @ 254 nm
Sample:	1. Amitriptyline
	2. Naproxen
	3. Toluene

At mobile phase pH 4.8 the base amitriptyline shows increased retention ($6.1 \leq min$), which may be attributed to ionic interaction with activated silanols. The acid naproxen is partially dissociated (ionized and neutral) and shows a loss of retention (7.0 min). The retention of the neutral compound toluene remains unchanged.



5. Toluene

At mobile phase pH 7.0, the base amitriptyline shows a slight increase in retention (7.8 min) while the acid naproxen, which is approaching a predominantly ionized species, drops in retention (4.8 min).



pH 10.5

 Mobile Phase:
 A: 10 mM Ammonium Bicarbonate pH 10.5 B: Acetonitrile

 Gradient:
 A/B (95:5) to (5:95) in 10 min, Hold for 2 min

 Flow Rate:
 1.5 mL/min

 Temperature:
 Ambient

 Detection:
 UV @ 254 nm

 Sample:
 1. Amitriptyline

 2. Naproxen
 3. Toluene

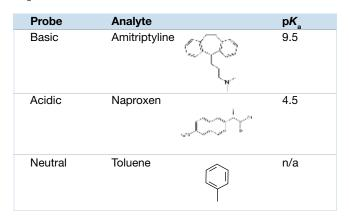
At mobile phase pH 10.5, the base amitriptyline is predominantly neutral and exhibits the most retention (10.6 min), almost double compared to retention at pH 2.7. The acid naproxen shows minimal decrease in retention (4.3 min) as it remains in a predominantly ionized state. Toluene has remained unchanged.

Technique

Application Note: TN-1042

The structures and pK_a values of each analyte are listed below.

Table 1. Basic, Acidic, and Neutral Probes and Corresponding pK_a Values



Conclusion

With the use of mobile phase pH in conjunction with the pHstable column, Gemini-NX C18, powerful selectivity manipulation can be achieved when working with ionizable compounds in reversed phase HPLC. Increased retention for most basic compounds can be achieved by increasing the mobile phase pH above their pK_a values. The same benefits can be achieved for most acidic compounds by decreasing the mobile phase pH below their pK_a values.

The method flexibility provided and improved selectivity with these techniques make Gemini-NX ideal for new method development where the columns may be exposed to a variety of pH conditions before optimized compound-dependent methods are established.

ORDERING INFORMATION

00F-4454-E0-TN	Gemini-NX 5 μm C18, 150 x 4.6 mm
00G-4454-E0-TN	Gemini-NX 5 µm C18, 250 x 4.6 mm





Technique: **HPLC**

Gemini is a registered trademark of Phenomenex, Inc. pH-LC is a trademark of Phenomenex, Inc. ChemStation is a trademark of Agilent Technologies. POWERSelector is a trademark of Analytical Sales and Services, Inc. © 2008 Phenomenex, Inc. All rights reserved. Copying or re-use of this information is not allowed without written permission from Phenomenex.



www.phenomenex.com Phenomenex products are available worldwide. For the distributor in your country, contact Phenomenex USA, International Department by telephone, fax or email: international@phenomenex.com.

Australia

tel.: 02-9428-6444 fax: 02-9428-6445 email: auinfo@ phenomenex.com

Ireland

tel.: 01 247 5405 fax: +44 1625-501796 eireinfo@ email: phenomenex.com

Austria 01-319-1301 01-319-1300 anfrage@ phenomenex.com

Italy

051 6327511 051 6327555 italiainfo@ phenomenex.com

Canada (800) 543-3681

(310) 328-7768 info@ phenomenex.com

New Zealand

09-4780951 09-4780952 nzinfo@ phenomenex.com Denmark 4824 8048 4810 6265 dkinfo@ phenomenex.com

Puerto Rico

(800) 541-HPLC (310) 328-7768 info@ phenomenex.com

France 01 30 09 21 10

01 30 09 21 11 franceinfo@ phenomenex.com

United Kingdom

01625-501367 01625-501796 ukinfo@ phenomenex.com

...breaking with tradition™

Germany

06021-58830-0 06021-58830-11 anfrage@ phenomenex.com

5847_L

USA

(310) 212-0555 (310) 328-7768 info@ phenomenex.com