# TN-1092 APPLICATIONS



# Kinetex® 2.6 $\mu m$ XB-C18 Core-Shell Column for the Rapid, Ultra-High Efficiency USP Assay for Ibuprofen

Philip J. Koerner, Deborah Jarrett, and Jeff Layne Phenomenex, Inc., 411 Madrid Ave., Torrance, CA 90501 USA

This technical note describes the application of the new Kinetex 2.6 µm XB-C18 column to the USP assay for ibuprofen to reduce analysis time and increase sample throughput and productivity, while improving the sensitivity of the assay for the determination of ibuprofen related compound C, a known degradation product with adverse health effects.

## Introduction

The introduction of Kinetex core-shell columns has brought dramatic benefits to chromatographers. The ability to obtain ultrahigh chromatographic separations on conventional HPLC systems with significant reductions in sample analysis time has been especially beneficial for laboratories tasked with the routine analysis of drug products. These laboratories typically have limited resources and can benefit greatly from faster separations and higher sample throughput.

Ibuprofen is a weakly acidic, non-steroidal anti-inflammatory drug (NSAID) marketed under a variety of different trademark brands. Ibuprofen is available over the counter (OTC) in 200 mg doses in most countries (400 mg doses in some countries), and by prescription at higher doses. It is commonly used as an analgesic and anti-inflammatory, but can also relieve arthritis pain and reduce fever (antipyretic). At low doses (< 1200 mg/day), ibuprofen has the lowest incidence of digestive adverse drug reactions; however, common adverse effects include nausea, upset stomach or ingestion, and gastrointestinal ulceration or bleeding.

Ibuprofen Related Compound C (4-isobutylacetophenone) is a known degradation product of ibuprofen that causes adverse effects in the central nervous system. As a result, its presence in ibuprofen tablets needs to be monitored and controlled over the shelf life of the product. The USP monograph for ibuprofen assay specifically requires the amount of ibuprofen related compound C in ibuprofen tablets to be limited to 0.1 % per tablet<sup>1</sup>. The ability to detect a low level concentration of such an impurity is critically impacted by the efficiency of the chromatographic column and we show here how to easily accomplish this with a Kinetex XB-C18 column based on the ultra-high efficiency core-shell particle technology.

## **Reagents and Chemicals**

All reagents and solvents were HPLC or analytical grade. Chloroacetic acid, ammonium hydroxide, and valerophenone were purchased from Sigma-Aldrich (Milwaukee, WI). HPLC Grade acetonitrile and water were purchased from Honeywell, Burdick & Jackson (Muskegon, MI). USP Ibuprofen reference standard (RS) and Ibuprofen Related Compound C RS were purchased from US Pharmacopeia (Rockville, MD).

## **Equipment and Materials**

## Columns Used:

A fully porous 5  $\mu m$  C18 250 x 4.6 mm column (as specified by the monograph) was compared with Kinetex 2.6  $\mu m$  XB-C18 100 x 4.6 mm column.

### Instrumentation:

Agilent<sup>®</sup> 1100 Series HPLC (Agilent Technologies, Inc., Santa Clara, CA, USA), equipped with quaternary gradient pump, autosampler, column oven, and diode array detector (DAD).

## Mobile Phase Preparation:

4.0 g of chloroacetic acid was dissolved in 400 mL of water (1.0 % w/v) and the pH adjusted to 3.0 with ammonium hydroxide, then 600 mL of acetonitrile was added and mixed well. This mobile phase mixture was filtered and degassed prior to use.

#### **HPLC Conditions:**

**Column:** Kinetex 2.6 μm XB-C18 100 Å

- Dimensions: 100 x 4.6 mm and 75 x 4.6 mm Part No.: 00D-4496-E0 and 00C-4496-E0
- Part No.: 00D-4496-E0 and 00C-4496-E0 Mobile Phase: Acetonitrile/Water (600:400) with 4 g Chloroacetic acid, pH 3.0 Flow Rate: 2.0 mL/min Inj. Volume: 5  $\mu$ L
- Temperature: 30 °C Detection: UV @ 254 nm
  - Sample: 1. Ibuprofen
    - 2. Valerophenone (IS) 3. Ibuprofen Related Compound C

## Standard Solution Preparation:

A solution containing about 12 mg/mL of ibuprofen, 0.35 mg/mL of valerophenone (IS), and 0.012 mg/mL of ibuprofen related compound C was prepared by serial dilution in mobile phase.

## Chromatographic Method:

1  $\mu$ L of sample was injected with isocratic chromatographic separation using 60:40 acetonitrile/1.0 % (w/v) chloroacetic acid in water, pH 3.0 as the mobile phase at a flow rate of 2.0 mL/min. The column was maintained at 30 °C with UV detection at 254 nm.

## **Results and Discussion**

The USP monograph for the assay of ibuprofen specifies using a 250 x 4.6 mm column packed with 5  $\mu$ m media containing a C18 bonded phase and an isocratic mobile phase as outlined in the HPLC Conditions above. The system suitability for this method requires resolution between ibuprofen and the internal standard (IS, valerophenone) and between IS and ibuprofen related compound C to be not less than (NLT) 2.5, and tailing factors for each peak to be not more than (NMT) 2.5. **Figure 1** shows the chromatogram

## TN-1092 APPLICATIONS

obtained running the USP method as specified. Resolution between ibuprofen and valerophenone, and between valerophenone and related compound C, is 7.73 and 5.93, respectively. Tailing factors (TF) are summarized in **Table 1** and are well within the limit required to meet system suitability. At 2.0 mL/min the backpressure was 192 bar (2785 psi) and total analysis time was less than nine minutes.

The ultra-high efficiency expressed by Kinetex<sup>®</sup> core-shell columns has been shown to be beneficial for several other pharmacopoeia methods<sup>2,3</sup> in providing significant improvements in resolution. **Figure 2** shows the chromatogram obtained on the 100 x 4.6 mm Kinetex 2.6 µm XB-C18 column using the same mobile phase and flow rate specified in the ibuprofen monograph. As expected, the shorter column length results in shorter retention times and a faster analysis time; however, there is no corresponding reduction in resolution. This is because the Kinetex core-shell column provides much higher efficiency and significantly narrow peaks, allowing for a shorter column to be utilized without sacrificing chromatographic resolution. Another benefit of the narrower peaks is the increase in signal intensity, easily allowing for the determination of low level impurities such as ibuprofen related compound C at the required limits.

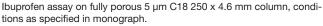
Reducing the analysis time (from approximately nine to three minutes) with the Kinetex XB-C18 column while maintaining system suitability also provides significant benefits for the laboratory operation by reducing mobile phase solvent usage, while increasing productivity and throughput. Reducing solvent usage results in significant cost savings but also reduces solvent waste disposal costs.

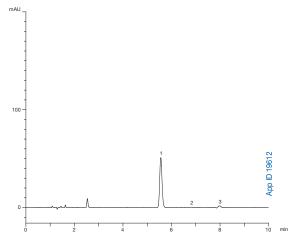
USP General Chapter <621> outlines the allowable adjustments that can be made to USP monograph methods<sup>4</sup>. Here, the particle diameter has been reduced by the maximum allowed (50 % smaller) and column length has been decreased by 60 % (within the limit of 70 %) to reduce analysis time and improve sensitivity, without sacrificing chromatographic resolution. Since pressure is directly proportional to column length, using a shorter column can significantly offset increases in pressure attributable to the smaller particle diameter.

Table 1.	
Summary	of Results

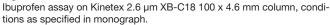
Column	System Suitability	Fully porous 5 µm C18	Kinetex	.® 2.6 μm λ	(B-C18
Length (mm)	-	250	100	75	75
Flow Rate (mL/min)	-	2.0	2.0	2.0	1.5
Backpressure (bar)	-	192	322	306	228
Resolution (1,2)	NLT 2.5	7.73	5.51	4.65	4.79
Resolution (2,3)	NLT 2.5	5.93	5.90	4.67	4.68
TF, Ibuprofen	NMT 2.5	1.37	1.61	1.71	1.82
TF, Valerophenone	NMT 2.5	1.04	1.13	1.02	1.02
TF, Compound C	NMT 2.5	1.04	1.13	1.00	1.01
Analysis Time (min)		9	2.5	2.0	2.5
Solvent per run (mL)		18	5	4	3.75

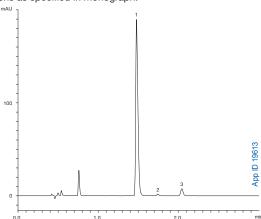
## Figure 1.









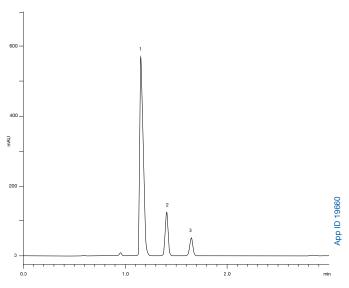


## TN-1092 APPLICATIONS

## Figure 3.

lbuprofen assay on Kinetex<sup>®</sup> 2.6 µm XB-C18 75 x 4.6 mm column, conditions as specified in monograph.

### A 2.0 mL/min





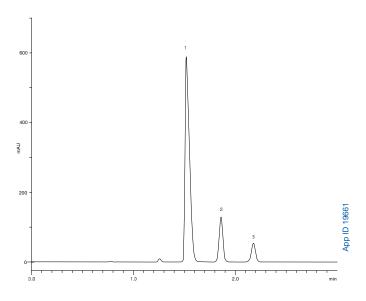


Figure 3a shows the chromatogram obtained using a 75 x 4.6 mm Kinetex 2.6 µm XB-C18 column. This column length is reduced by 70 %, the maximum allowed per USP <621>, and the separation still meets the system suitability requirements (Table 1). Another adjustment that can reduce the backpressure is to reduce the flow rate, and USP <621> allows for a maximum adjustment to flow rate of ±50 % (±1.0 mL/min in this case). Figure 3b shows the chromatogram obtained at a flow rate of 1.5 mL/min (25 % reduction in flow rate) with the 75 x 4.6 mm Kinetex column and the results are summarized in Table 1. Reducing the flow rate to 1.5 mL/min has the expected outcome of increasing analyte retention times; however, the overall analysis time is only increased to about 2.5 minutes, or less than one-third of the original monograph method runtime of nine minutes. Reducing the flow rate reduces the backpressure to 228 bar, (~3455 psi). The analysis time is still significantly faster than the monograph method, so high productivity benefits can be realized in the laboratory.

## Conclusions

For the assay of ibuprofen, the shorter 75 x 4.6 mm core-shell column and reduced flow rate (1.5 mL/min) provide a good compromise for increasing throughput versus operating pressure. These benefits are achieved while maintaining system suitability for the assay of ibuprofen and fall within the allowable adjustments per USP <621>.

## References

- 1. USP Monograph for Ibuprofen, USP33-NF28, 2010.
- 2. Phenomenex Technical Note TN-1071: Determination of Impurities and Related Substances for Acetylsalicylic Acid.
- Phenomenex Technical Note TN-1090: Improved Throughput and Performance for the USP Assay for Propranolol Hydrochloride using Kinetex<sup>®</sup> 2.6 μm C8 Core-Shell Column.
- 4. USP General Chapter <621>, USP33-NF28, 2010.

## **TN-1092 PI ICATIONS**

## Australia

- t: 02-9428-6444 f: 02-9428-6445
- auinfo@phenomenex.com

## Austria

t: 01-319-1301 f: 01-319-1300 anfrage@phenomenex.com

#### Belgium

- t: +31 (0)30-2418700 f: +31 (0)30-2383749
- beinfo@phenomenex.com

#### Canada

- t: (800) 543-3681
- f: (310) 328-7768 info@phenomenex.com

#### Denmark

t: 4824 8048

#### f: 4810 6265 nordicinfo@phenomenex.com

#### Finland

t: (09)4789 0063 f: +45 4810 6265 nordicinfo@phenomenex.com

#### France

## t: 01 30 09 21 10

f: 01 30 09 21 11 franceinfo@phenomenex.com

-				
G	eri	ma	an	v

- t: 06021-58830-0 f: 06021-58830-11
- anfrage@phenomenex.com

#### Ireland

#### t: 01 247 5405 f: +44 1625-501796

eireinfo@phenomenex.com

### Italy

t:	051	6327511
f:	051	6327555
	italia	ainfo@phenomenex.com

#### Luxembourg

t: +31 (0)30-2418700 f: +31 (0)30-2383749 nlinfo@phenomenex.com

#### Mexico

t: (55) 5018 3791

#### f: (310) 328-7768 tecnicomx@phenomenex.com

The Netherlands

## t: 030-2418700

f: 030-2383749 nlinfo@phenomenex.com

## New Zealand

- t: 09-4780951
- f: 09-4780952 nzinfo@phenomenex.com

## Norway

- t: 810 02 005
- f: +45 4810 6265 nordicinfo@phenomenex.com
- Puerto Rico
- t: (800) 541-HPLC f: (310) 328-7768

## info@phenomenex.com

- United Kingdom t: 01625-501367
- f: 01625-501796

## ukinfo@phenomenex.com

#### All other countries: Corporate Office USA

- t: (310) 212-0555 f: (310) 328-7768
- info@phenomenex.com

## www.phenomenex.com

Phenomenex products are available worldwide. For the distributor in your country, contact Phenomenex USA, International Department at international@phenomenex.com

Ord	lering	Information

Kinetex <sup>®</sup> 2.6 μm Analytical Columns (mm)					SecurityGuard™ Ultra Cartridges‡	KrudKatcher™ Ultra In-Line Filter*	
	30 x 4.6	50 x 4.6	75 x 4.6	100 x 4.6	150 x 4.6	/3pk	/3pk
XB-C18		00B-4496-E0	00C-4496-E0	00D-4496-E0	00F-4496-E0	AJ0-8768	AF0-8497
C18	00A-4462-E0	00B-4462-E0	00C-4462-E0	00D-4462-E0	00F-4462-E0	AJ0-8768	AF0-8497
C8	_	00B-4497-E0	00C-4497-E0	00D-4497-E0	00F-4497-E0	AJ0-8770	AF0-8497
PFP	00A-4477-E0	00B-4477-E0	00C-4477-E0	00D-4477-E0	00F-4477-E0	AJ0-8773	AF0-8497
HILIC	—	00B-4461-E0	00C-4461-E0	00D-4461-E0	00F-4461-E0	AJ0-8772	AF0-8497
KrudKatch	er Ultra requires 5	/16 in. wrench. Wre	nch not provided.			for 4.6 mm ID	·

\*SecurityGuard Ultra cartridges require holder. Part No.: AJ0-9000.

Check for availability in your country.

Kinetex 2.6 µm MidBore™ Columns (mm)						SecurityGuard Ultra Cartridges‡	KrudKatcher Ultra In-Line Filter*
	30 x 3.0	50 x 3.0	75 x 3.0	100 x 3.0	150 x 3.0	/3pk	/3pk
XB-C18	—	00B-4496-Y0	—	00D-4496-Y0	—	AJ0-8775	AF0-8497
C18	00A-4462-Y0	00B-4462-Y0	00C-4462-Y0	00D-4462-Y0	00F-4462-Y0	AJ0-8775	AF0-8497
C8	—	00B-4497-Y0	—	00D-4497-Y0	—	AJ0-8777	AF0-8497
PFP	00A-4477-Y0	00B-4477-Y0	00C-4477-Y0	00D-4477-Y0	00F-4477-Y0	AJ0-8780	AF0-8497
HILIC	—	—	—	—	00F-4461-Y0	AJ0-8779	AF0-8497

SecurityGuard KrudKatcher Kinetex 2.6 µm Minibore Columns (mm) Ultra Cartridges<sup>‡</sup> **Ultra In-Line Filter\*** 30 x 2.1 50 x 2.1 100 x 2.1 150 x 2.1 /3pk /3pk XB-C18 00A-4496-AN 00B-4496-AN 00D-4496-AN 00F-4496-AN A.IO-8782 AF0-8497 C18 00A-4462-AN 00B-4462-AN 00D-4462-AN 00F-4462-AN AJ0-8782 AF0-8497 **C**8 00A-4497-AN 00B-4497-AN 00D-4497-AN 00F-4497-AN AJ0-8784 AF0-8497 PFP 00A-4477-AN 00B-4477-AN 00D-4477-AN 00F-4477-AN AJ0-8787 AF0-8497 HILIC 00B-4461-AN 00D-4461-AN 00F-4461-AN AJ0-8786 AF0-8497

## for 2.1 mm ID

for 3.0 mm ID

Kinete	x 1.7 µm Mii	nibore Colui	SecurityGuard Ultra Cartridges‡	KrudKatcher Ultra In-Line Filter*	
	50 x 2.1	100 x 2.1	150 x 2.1	/3pk	/3pk
XB-C18	00B-4498-AN	00D-4498-AN	—	AJ0-8782	AF0-8497
C18	00B-4475-AN	00D-4475-AN	00F-4475-AN	AJ0-8782	AF0-8497
C8	00B-4499-AN	00D-4499-AN	_	AJ0-8784	AF0-8497
PFP	00B-4476-AN	00D-4476-AN	00F-4476-AN	AJ0-8787	AF0-8497
HILIC	00B-4474-AN	_	_	AJ0-8786	AF0-8497

for 2.1 mm ID

## UHPLC / HPLC Sure-Lok<sup>™</sup> High Pressure PEEK<sup>™</sup> Male Nut Fittings

Part No.	Description	Unit
AQ0-8503	Sure-Lok High Pressure PEEK 1-Pc Nut 10-32,	10/pk
	for $1/_{16}$ in. Tubing, 12,000 psi (827 bar)	
AQ0-8530	Sure-Lok Fitting Tightening Tool, Aluminum	ea

quarantee

If Kinetex core-shell technology columns do not provide at least an equivalent separation as compared to other products of the same phase and dimensions, return the column with comparative data within 45 days for a FULL REFUND.

#### Terms and Conditions

Subject to Phenomenex Standard Terms and Conditions which may be viewed at http://www.phenomenex.com/TermsAndConditions.

#### Trademarks

Kinetex is a registered trademark of Phenomenex in the United States. European Union, and other jurisdictions. Phenomenex is a registered trademark, and SecurityGuard, KrudKatcher, Sure-Lok, and MidBore are trademarks of Phenomenex, Inc. PEEK is a trademark of Victrex plc. Agilent is a registered trademark of Agilent Technologies

#### Disclaimer

Phenomenex is in no way affiliated with Agilent Technologies. Comparative separations may not be representative of all applications.

© 2011 Phenomenex, Inc. All rights reserved.

